

# API 682 4th edition Category 1 Configurations









Seal supply systems



## Configuration



WEFG, WELG, SPTG WEFG, WELG, SPTG ZYAG WEFG, WELG, SPTG, ZYAG PXG **Category 1** 

# Configuration 3NC-BB (Non Contacting – Back-to-Back)

EagleBurgmann mechanical seals applicable for this configuration

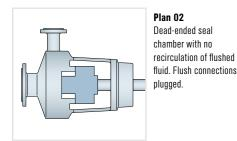
	<b>Seal type A</b> (Balanced pusher seals)	Seal type B (Metal bellows seals with O-Rings)	<b>Seal type C</b> (Metal bellows seals with flexible graphite)
ROTATING	CGSH-KD		
STATIONARY			


### **Engineered seals**

Beyond API specifications, EagleBurgmann offers a comprehensive range of engineered seals tailored to customer's specification. Please inquire.

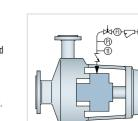
### API piping plans applicable for 3NC-BB configuration

### **Process side**











through a strainer, a flow control orifice and a cooler) into the seal

Recirculation from the

a cyclone separator delivering the clean fluid to the seal chamber. The

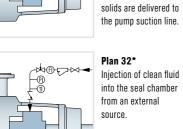
solids are delivered to

the pump suction line.

pump discharge through

chamber.

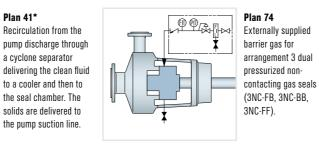
Plan 31\*




Plan 41\*

a cyclone separator







Plan 99 Engineered piping plan not defined by other existing plans.

### EagleBurgmann seal supply systems and components

Plans	Products
21 (22)	WEF6 Water cooler, WEL6 Air cooler, SPT6 Temperature in
31	ZYA6 Cyclone separator
41	WEF6 Water cooler, WEL6 Air cooler, SPT6 Temperature indicator, ZYA6 Cyclone separator
32	SPX6 Flush unit
74	GSS6001 Gas supply system
99	Engineered to customer's specifications



ndicator

### The API experts

EagleBurgmann is one of the leading international system providers of sealing technology. For more than 20 years we have been actively contributing our expertise to developing and implementing the API 682 standard for the selection and application of seals and supply systems in centrifugal and rotary pumps.

### Solutions for more safety and productivity

The new 4th edition of API 682 is in line with the latest achievements and current developments. EagleBurgmann offers the widest portfolio of seals and seal supply systems acc. to API 682 4th edition, and consequently has the optimum product for each API-compliant requirement: technically mature, practical solutions that provide significantly greater safety and process reliability in refining technology, petrochemical, oil & gas and chemical industries.



### eagleburgmann.com

### Important note

All the technical specifications are based on extensive tests and our many years of experience. However, the diversity of possible applications means that they can serve as guide values only.

It should be noted that the extremal values of each operating parameter cannot be applied at the same time because of their interaction. Furthermore, the operating range of each specific product depends on the respective shaft diameter, materials used, mode of operation and on the medium to be sealed.

A guarantee can only be given in the individual case if the exact conditions of application are known and these are confirmed in a special agreement. When critical conditions of operation are involved, we recommend consulting with our specialist engineers.

Subject to change

# Category 1 - 3NC-BB

# Seal type A



### **Features**

- API 682 Category 2 and 3, Type A, Arrangement 3 seal
- · Dual seal in back-to-back arrangement
- Cartridge unit
- · Independent of direction of rotation (with U-grooves)
- Gas-lubricated
- $\boldsymbol{\cdot}$  Contact free operation, no friction
- Rotating multiple springs

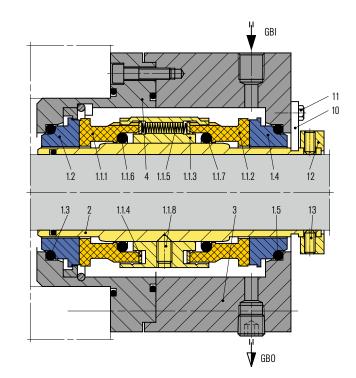
### Advantages

- Universally applicable both for retrofits or original equipment
- Efficient stock keeping due to standardized components
- Extended selection of materials
- Metal parts also in special materials available

### **Recommended applications**

- Refining technology
- Petrochemical industry
- Chemical industry
- Oil and gas industry
- · Media with gaseous leakage
- API 610/ISO 13709 pumps
- Process pumps

# CGSH-KD



<b>Operating range</b> (see note on page 3)	Item	Description
Shaft diameter: $d = 20 \dots 110 \text{ mm} (0.79" \dots 4.33")$	1.1.1, 1.1.2	Seal ring
Pressure: $p1 = 23$ bar (333 PSI)	1.1.3	Driver
Temperature: $t = -20 \dots + 176 \text{ °C} (-4^{\circ}\text{F} \dots + 350^{\circ}\text{F})$	1.1.4	Thrust ring
Sliding velocity: $vg = 23 \text{ m/s} (76 \text{ ft/s})$	1.1.5	Spring
Axial movement: ±1.0 mm	1.1.6, 1.1.7, 1.3, 1.5	0-Ring
	1.1.8, 13	Set screw
Materials	1.2, 1.4	Mating ring
Seal rings: Blister resistant carbon, Silicon carbide SSiC (Q1)	2	Seal sleeve
Mating rings: Silicon carbide SSiC (Q1), RBSiC (Q2)	3, 4	Gland plate
Secondary seals: EPDM (E), NBR (P), FKM (V), FFKM (K)	10	Setting device
Springs: Hastelloy® C-4 (M)* and C-276 (M5)	11	Hexagon bolt
Metal parts: CrNiMo steel 316 (G) or equivalent,	12	Set ring
optional materials on request.		
* EagleBurgmann standard	GBI	Gas barrier IN
	GBO	Gas barrier OUT

### **Recommended piping plans**

Process side\*: 01, 02, 03, 11, 12, 21, 22, 31, 32, 41 Between seals: 74

\* Piping plans 11 ... 41:

Integration in seal to be dimensionally checked.

# Category 1 · 3NC-BB

# Plan 74

# EagleBurgmann

### Features

- Safe operation thanks to incorporated pressure regulator with upstream filter
- System mounted on a plate
- · Easy wall or rack mounting

### **Advantages**

- Coalescing filter with integrated sight-glass for monitoring liquid level to ensure safe operation even in case of poor gas quality.
- Rigid base frame for easy rack mounting.
- Wide range of flow monitoring to ensure utmost reliability of mechanical seals.

### **Recommended** applications

- Refining technology
- Oil and gas industry
- Petrochemical industry
- Chemical industry
- Power plant technology

### **Functional description**

Buffered, gas-lubricated mechanical seals may only be used in conjunction with adequately pressurized gas (e.g. from a closed circular nitrogen pipeline provided by the operator). For Plan 74 systems the barrier gas pressure level (p3) must always be higher than the pressure level (p1) of the sealed product, whatever the operational state of the machine. The minimum pressure overlay level ( $\Delta p$ ) is specified for the individual seal types.

**GSS6001 Gas supply system** 

### Main GSS functions:

- · Filtering of the buffer and flushing gas
- Pressure monitoring and regulation
- Flow monitoring

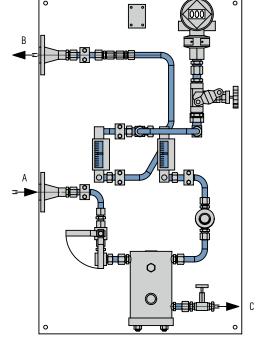
### Typical tasks for the GSS:

- · Barrier gas supply for dual seals
- · Gas supply for tandem seals
- and supply for tandom source

	Designation	GSS6001A4M001-D0	
	Pressure Equipment Directive	ASME	
	Allowable pressure1)	40 bar (580 PSI)	
	Allowable temperature <sup>1)</sup>	-20 °C +50 °C (-4 °F +122 °F)	
	Metal parts	316L	
Process connections		Flange 1/2", 600 lbs	

### Other versions on request.

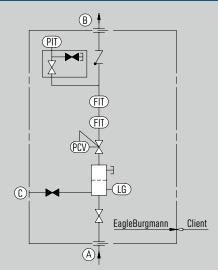
<sup>1)</sup> Design data, permissible working values depend on the actual conditions of service.



### Notes

Design, calculation and production acc. to ASME VIII, Div. 1. 3rd party inspection and other certificates on request.

### Installation



P&ID for GSS6001-A4 Gas supply system A Gas IN B Gas OUT

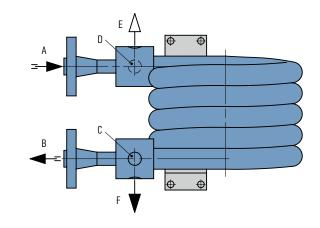
C Drain

# Category 1 - 3NC-BB

# Plans 21 (22), 41

# WEF6 Water cooler





### Features

Heat exchangers of the WEF6000-A4 range are used to cool process/barrier fluids in seal supply circuits. WEF6000-A4 heat exchangers are fully compliant with API 682 4th edition regulations. The process/barrier medium is directed through the tube, and the cooling medium is directed through the shell.

Venting and draining of the process/barrier medium side as well as the cooling water side is ensured. In addition, the heat exchangers can also be combined with a temperature instrument in the supply line to the mechanical seal (optional in accordance with API 682 4th edition).

### Advantages

- Operating limits up to 45 bar/260 °C (653 PSI/500 °F) (tube side): suitable for a wide range of demanding operating conditions.
- · Cooling water side and process side can be completely vented and drained
- · Seamless pipes on process side
- Special design without welding inside the cooler
- · Higher cooling water velocity due to
- innovative cooler design
- · Stainless steel 316L: high resistance to corrosive media

### **Recommended** applications

- Refining technology
- · Oil and gas industry
- · Petrochemical industry
- Chemical industry
- Power plant technology

### Notes

Design and production in accordance with EU Pressure Equipment Directive PED 97/23 EC. Design, calculation and production acc. to ASME VIII, Div. 1 (cooler not subject to ASME stamp requirements, piping <6")

Cleaning: Process/barrier medium side and cooling water side: flush with a suitable solvent.

### Item Description

- A From mechanical seal В To mechanical seal С Cooling water IN
  - Cooling water OUT
  - Vent Drain

D

Ε

F

Designation	WEF6100-A4		WEF6100-A4		WEF6000-A4		WEF6000-A4		
Type of heat exchanger	ASME		PED		ASME		PED	PED	
	Tube	Shell	Tube	Shell	Tube	Shell	Tube	Shell	
Process connections	Flange 3/4", 600 lbs	NPT 3/4"	Flange 3/4", 600 lbs	NPT 3/4"	Flange 3/4", 600 lbs	Flange 3/4", 300 lbs	Flange 3/4", 600 lbs	Flange 3/4", 300 lbs	
Drain/vent connection	NPT 1/2"		NPT 1/2"		NPT 1/2"		NPT 1/2"		
Allowable pressure <sup>1)</sup>	45 bar (653 PSI)	16 bar (232 PSI)	45 bar (653 PSI)	16 bar (232 PSI)	45 bar (653 PSI)	16 bar (232 PSI)	45 bar (653 PSI)	16 bar (232 PSI)	
Allowable temperature cooling water side (shell side) <sup>1)</sup>	-29 °C +150 °C (-20 °F +302 °F		-29 °C +150 °C (-20 °F +302 °F)	)	-29 °C +150 °C (-20 °F +302 °I		-29 °C +150 °C (-20 °F +302 °F	)	
Allowable temperature process/     -29 °C +260 °C       barrier medium side (tube side) <sup>1)</sup> (-20 °F +500 °F)		-29 °C +260 °C (-20 °F +500 °F)		-29 °C +260 °C (-20 °F +500 °F)		-29 °C +260 °C (-20 °F +500 °F)			
Cooling capacity (kW) <sup>2)</sup>	10		10		10		10		
Cooling capacity (kW) <sup>3)</sup>	3		3		3		3		
Required cooling water quantity (m <sup>3</sup> /h)	0.6		0.6		0.6		0.6		
Metal parts	316L		316L		316L		316L		

Other versions on request.

Design data, permissible working values depend on the actual conditions of service.
Guidelines with buffer/barrier fluid water 60 °C (140 °F) – cooling water 20 °C (68 °F).
Guidelines with buffer/barrier fluid oil 60 °C (140 °F) – cooling water 20 °C (68 °F).

# Category 1 · 3NC-BB

# Plans 21 (22), 41



### Features

Heat exchangers of the WEL6000-A4 range (shown here: WEL6002-A4) are used to cool process/barrier fluids in seal supply circuits. The heat exchangers are made of helical, laserwelded finned tubes. The cooling medium is ambient air. It is important, therefore, for WEL heat exchangers to be installed in well ventilated places indoors or, ideally, outdoors. There is a choice of three different basic versions of the WEL6000-A4 range as well as supplied fully assembled together with valves, base frame and other system components.

### Advantages

- Operating limits up to 44 bar/260 °C (638 PSI/500 °F) (tube side): suitable for a wide range of demanding operating conditions.
- · Can be completely vented and drained
- Seamless pipes
- Stainless steel 316L: high resistance to corrosive media

### **Recommended applications**

- Refining technology
- Oil and gas industry
- Petrochemical industry
- Chemical industry
- Power plant technology

### Notes

Design and production in accordance with EU Pressure Equipment Directive PED 97/23 EC. Design, calculation and production acc. to ASME VIII, Div. 1 (cooler not subject to ASME stamp requirements, piping <6") Item Description

А

В

С

D

- From mechanical seal
- To mechanical seal
- Vent
- Drain

Product variants							
Designation WEL6001-A4A001-D0		WEL6002-A4A001-D0	WEL6002-A4A001-D0		WEL6003-A4A001-D0		
Type of heat exchanger	ASME	PED	ASME	PED	ASME	PED	
Number of finned tubes	number of finned tubes 1 2		2 finned tubes switched in pa	2 finned tubes switched in parallel		2 finned tubes switched in parallel and doubled length	
Connections	Flange 3/4", 600 lbs		Flange 3/4", 600 lbs	Flange 3/4", 600 lbs		Flange 3/4", 600 lbs	
Drain/vent connection	Flange 1/2", 600 lbs <sup>4)</sup>		Flange 1/2", 600 lbs 4)		Flange 1/2", 600 lbs 4)		
Allowable pressure1)	44 bar (638 PSI)	44 bar (638 PSI)	44 bar (638 PSI)	44 bar (638 PSI)	44 bar (638 PSI)	44 bar (638 PSI)	
Allowable temperature process/ barrier medium side (tube side) <sup>1)</sup>	-29 °C +260 °C (-20 °F +500 °F)		-29 °C +260 °C (-20 °F +500 °F)		-29 °C +260 °C (-20 °F +500 °F)		
Cooling capacity (kW) <sup>2)</sup>	1.5		2		3		
Cooling capacity (kW) <sup>3)</sup>	1.2		1.5		2		
Volume (liters)	1.2		2.4		4.8		
Metal parts	316L		316L		316L		

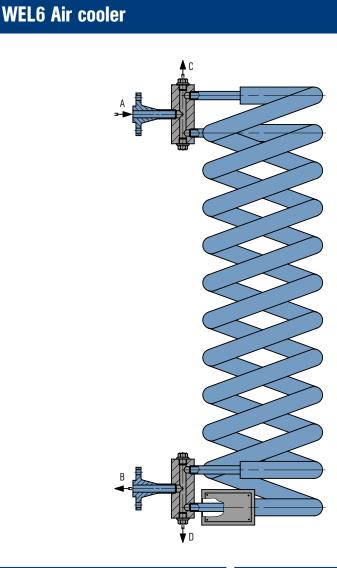
Other versions on request.

<sup>1)</sup> Design data, permissible working values depend on the actual conditions of service.

2) Guidelines with buffer/barrier fluid water 60 °C (140 °F) – ambient temperature 20 °C (68 °F); moved air at min. 0.7 m/s (2.3 ft/s); product flow rate 8 l/min.

<sup>3)</sup> Guidelines with buffer/barrier fluid oil 60 °C (140 °F) – ambient temperature 20 °C (68 °F); moved air at min. 0.7 m/s (2.3 ft/s); product flow rate 8 l/min.

<sup>4)</sup> Version with screwed connection G1/2" available as an option.



# Plans 21 (22), 41

# **SPT6 Temperature indicator**



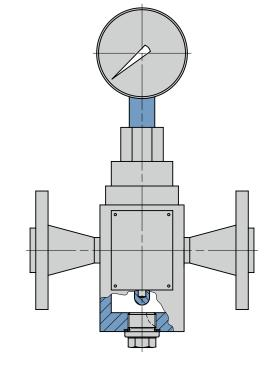
### Features

The measuring unit of the SPT6000-A4 range is used to visually monitor the operating temperature.

The measuring unit consists of a bi-metallic temperature gauge (NG100) with protective sleeve installed in a measuring block incl. drain connection.

### **Advantages**

- Operating limits up to 45 bar/260 °C (653 PSI/500 °F) (design parameters)
- Temperature indicating range up to 200 °C (392 °F) Wetted parts: Stainless steel 316L for high resistance
- to corrosive media



### **Recommended applications**

- Refining technology
- Oil and gas industry
- Petrochemical industry
- Chemical industry
- Power plant technology

Product variants				
Designation	SPT6000-A4	SPT6000-A4		
Connections – process	Flange 3/4", 600 lbs	Flange 3/4", 600 lbs		
Connections - drain	G 1/2"	G 1/2"		
Allowable pressure1)	45 bar (653 PSI)	45 bar (653 PSI)		
Temperature range	0 °C +120 °C (+32 °F +248 °F)	0 °C +200 °C (+32 °F +392 °F)		
Wetted parts	316L	316L		

Other versions on request.

<sup>1)</sup> Design data, permissible working values depend on the actual conditions of service.

# Category 1 · 3NC-BB

# Plans 31, 41



### Features

The ZY6000-A4 range is available in three versions:

### ZYA6000-A4:

Cyclone separator for high flow rates and high pressures.

### ZYB6000-A4:

Cyclone separator for high flow rates and high pressures; 100 % X-ray capability.

### ZYC6000-A4:

Cast version, block-type design with integral flanges.

### Advantages

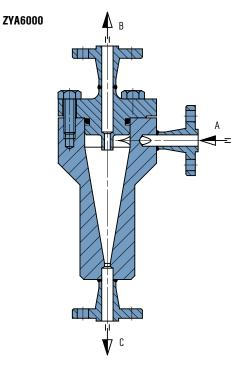
- Contamination is automatically conveyed to the suction nozzle of the pump: maintenance-free mode of operation for guaranteed reliability
- High filtration efficiency
- Wide range of products for the optimum solution for every application
- ZYA6000-A4 and ZYB6000-A4: available for operating pressures of up to 200 bar (2,900 PSI)
- ZYC6000-A4 in block-type design with integrated flange connections: low space requirements because of compact design

### **Functional description**

Cyclone separators of the ZY6000-A4 range are used to clean mainly aqueous liquids containing contamination such as dirts and solids (e.g., in circulation systems of sewage, sludge or pipeline pumps).

The best possible filtration efficiency is achieved when the specific weight of the solids is much higher than that of the carrier liquid and when the differential pressure is as large as possible within the permissible pressure range (min. 1.7 bar (24.7 PSI) in accordance with API 682). The viscosity of the medium is a factor that also needs to be taken into account.

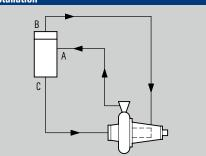




### **Recommended** applications

- Refining technology
- · Oil and gas industry
- · Petrochemical industry
- Chemical industry
- Power plant technology

### Installation



### P&ID for ZY6000-A4 Cyclone separators

A Contaminated liquid IN

B Clean liquid OUT

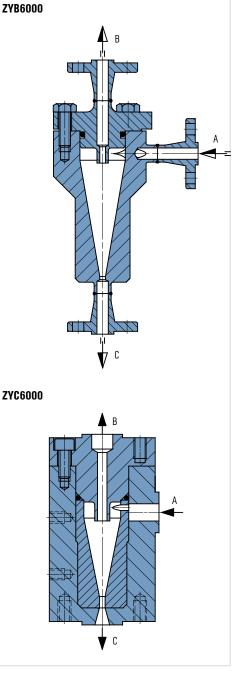
C Separated liquid OUT

Product variants				
Designation	ZYA6000	ZYB6000	ZYC6000	
Features	Standard	100 % X-ray capability	Cast version	
Connections - product inlet	Flange 3/4", 600 lbs	Flange 3/4", 600 lbs	Integral flange 3/4", 600 lbs	
Connections - clean product outlet	Flange 3/4", 600 lbs	Flange 3/4", 600 lbs	Integral flange 3/4", 600 lbs	
Connections – contaminated product outlet	Flange 3/4", 600 lbs	Flange 3/4", 600 lbs	Integral flange 3/4", 600 lbs	
Allowable pressure <sup>1)</sup>	60 bar (870 PSI)	60 bar (870 PSI)	60 bar (870 PSI)	
Temperature range	-29 °C +150 °C (-20 °F +302 °F)	-29 °C +150 °C (-20 °F +302 °F)	-29 °C +150 °C (-20 °F +302 °F)	
O-Ring <sup>2)</sup>	Viton®	Viton®	Viton <sup>®</sup>	
Wetted parts	316L	316L	316L	

Other versions on request.

<sup>1)</sup> Max. permissible working values depend on version.

<sup>2)</sup> Other materials on request, e. g. FKM, EPDM.

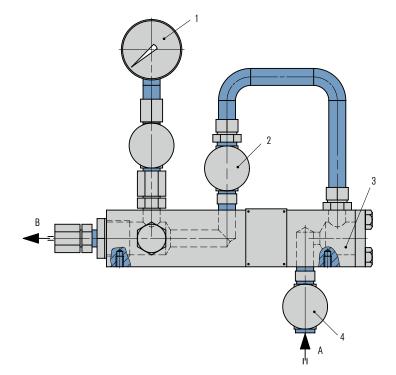


**Product variants** 

# Category 1 - 3NC-BB

# Plan 32





### Features

The EagleBurgmann flush unit of the SPX6000-A4 range consists of a manifold with integrated inline filter supplied together with a needle valve and pressure gauge. Optional available with temperature gauge and/or flow indicator. The unit is used to control the flushing of a mechanical seal.

### **Advantages**

- Compact design due to integral filter
- · Modular concept optimal monitoring equipment available

### **Recommended applications**

- Refining technology
- · Oil and gas industry
- Petrochemical industry
- Chemical industry
- Power plant technology

### Product variants

### **Functional description**

**SPX6 Flush unit** 

The SPX6000-A4 flush unit continuously supplies flushing media from an external source to the mechanical seal. This plan is almost always used in combination with a throat bushing which serve as a throttle device to maintain a higher pressure in the stuffing box to isolate the pumped product from the seal chamber.

### Item Description

1

4

- Pressure indicator
- 2 Needle valve 3
  - Integral filter
  - Valve
- А From external source В
  - To mechanical seal

Designation	SPX6000-A4		
Allowable pressure1)	44 bar (638 PSI)		
Allowable temperature <sup>1)</sup>	-20 °C +120 °C (-4 °F +248 °F)		
Process connections	1/2" NPT		
Metal parts	316L		

Other versions on request.

<sup>1)</sup> Design data, permissible working values depend on the actual conditions of service.

# EagleBurgmann TotalSealCare Service

### **Our service modules**

The modular seal service offered through TotalSealCare is as individual as are the demands of our customers. The range of services spans complete maintenance of all installed seals, through to stock management, as well as engineering, training and electronic data documentation.

Our TotalSealCare services consist of individual modules from which we assemble individualized service packages.

You can benefit from our many years of experience and expertise in all areas of seal technology, and our major store of practical knowledge.





### **Consulting & engineering**

After establishing and analyzing all of the seals in a system, we work out standardization concepts based on the as-is status. The results we are hoping for are to reduce the number of seal types, sizes and materials used, and to improve the key figures of the system. We advise you relating to codes of practice and statutory regulations, and indicate what actions need to be taken.

### Maintenance

In the plant or in the service center, qualified fitters and technicians look after all the aspects of seal maintenance: installation, startup, servicing, conversion, overhaul and repair. We record and document functionally relevant data (fault causes, measures for repair, costs). This means it is possible to assess seal operating times and maintenance costs on a continuous basis, thereby defining measures for extending service intervals.

### **On-site service**

Our on-site service includes the components of an overhaul service, conversions and service container. We deploy a service unit directly on your premises: equipped with the basic suite of seals or a stock of seals discussed with you in advance, and staffed by qualified personnel. On-site, our work includes producing the necessary gaskets, ensuring that the documentation is complete and advising our customers on selecting and installing seals. Our range of services is rounded off by complete conversions (e.g. acc. to TA-Luft).

### **Inventory management**

Based on your individual requirements and the applicable quality regulations, we develop a concept for inventory management of complete seals and spare parts. Furthermore, we optimize stocking on site or in the EagleBurgmann service center. In this way, you can reduce your administration overhead and concentrate on your key operations.

### Seminars & training

We offer an extensive range of continuing education programs in seal technology. For service and maintenance personnel, skilled staff and engineers from various branches of industry such as refining, chemicals, power generation, foodstuffs, paper and pharmaceuticals. Our range includes group seminars, individual training and seminars specifically tailored to your requirements. At our premises or at a location of your choice.

### **Technical analysis & support**

A team of seal specialists is responsible for rectifying process malfunctions or "bad actors". The latest methods such as thermography or data logging are used for diagnosing positions that are critical for the operation of the system and for working out measures to rectify them. In our research and development centers, we perform realistic tests on test rigs or in original pumps. The objective is to extend the MTBF and to increase system serviceability by individual and constructive solutions.

### Service agreements

We offer our customers specific agreements that can be combined from the six service modules. Whether for individual seal systems, critical process elements, specific system areas or an extensive seal service for complete plants: the modular structure of our service makes it possible to satisfy individual requirements. With our tried-and-tested monitoring instrument, SEPRO, we can also record all data relevant for the seals for documentation and evaluation purposes. Argentina · Australia · Australia · Belarus · Belgium · Brazil · Bulgaria · Canada · Chile · China · Colombia · Cyprus · Czech Republic · Denmark · Ecuador · Egypt · Estonia Finland · France · Germany · Great Britain · Greece · Hungary · India · Indonesia · Iraq · Israel · Italy · Japan · Jordan · Kazakhstan · Korea · Kuwait · Latvia · Libya Lithuania · Malaysia · Mauritius · Mexico · Morocco · Myanmar · Netherlands · New Zealand · Nigeria · Norway · Oman · Pakistan · Paraguay · Peru · Philippines Poland · Qatar · Romania · Russia · Saudi Arabia · Singapore · Slovak Republic · Slovenia · South Africa · Spain · Sweden · Switzerland · Syria · Taiwan · Thailand Trinidad and Tobago · Tunisia · Turkey · Turkmenistan · Ukraine · United Arab Emirates · Uruguay · USA · Uzbekistan · Venezuela · Vietnam · **eagleburgmann.com/world** 



EagleBurgmann is one of the internationally leading companies for industrial sealing technology. Our products are used everywhere where safety and reliability are important: in the oil and gas industry, refining technology, the petrochemical, chemical and pharmaceutical industries, food processing, power, water, mining, pulp & paper, aerospace and many other spheres. Every day, more than 6,000 employees contribute their ideas, solutions and commitment towards ensuring that customers all over the world can rely on our seals. Our modular TotalSealCare service underlines our strong customer orientation and offers tailor-made services for every application.

eagleburgmann.com/api682 api682@eagleburgmann.com

EagleBurgmann. Rely on excellence